

Healthy Smiles For Kids of Orange County

1 in 3 OC Children Suffer From Tooth Decay

Tooth Decay is an Epidemic. You Can Help Stop It.



COMMUNITY PARTNERS







Our mission is to improve the oral health of children in Orange County through collaborative programs directed at prevention, outreach and education, access to treatment, and advocacy.

100,000

children and parents reached each year

Who We Are & What We Do

- Smile Center in Garden Grove
- Smile Clinic at CHOC
- Sedation Treatment
- Smile Mobiles
- Community Outreach
- Teledentistry
- Oral Health Education

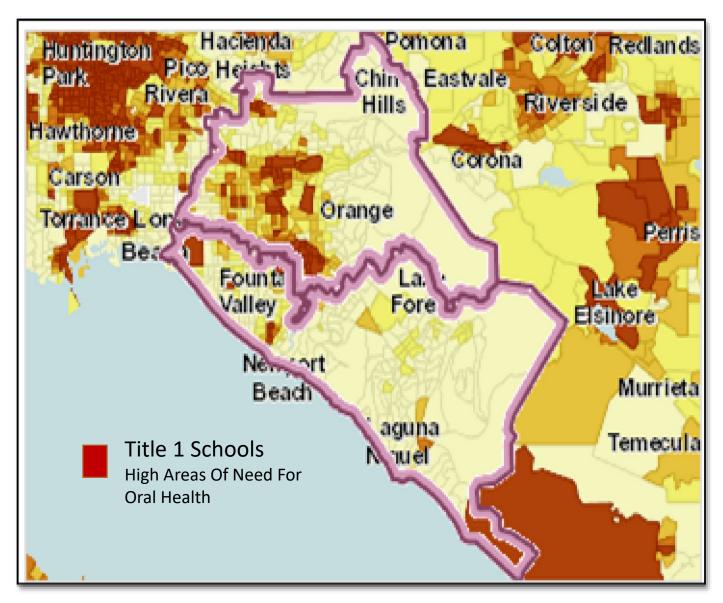


Healthy Smiles for Kids of Orange County

Growth & Expansion



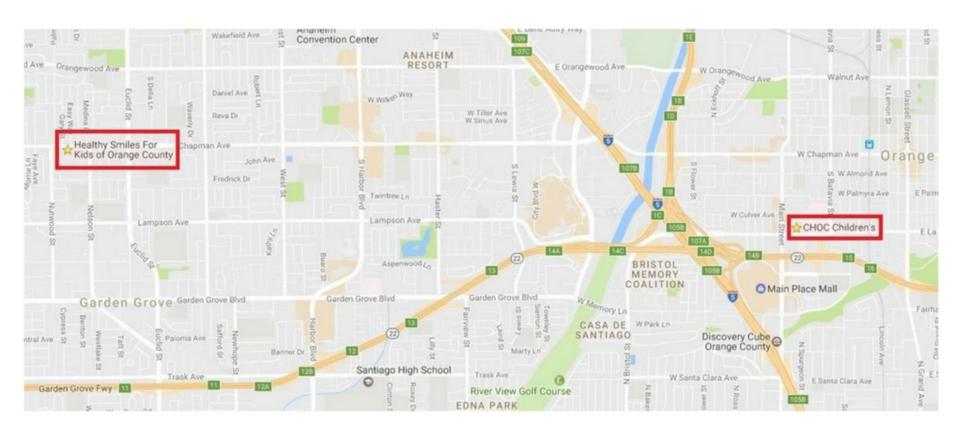
Los Angeles Inland Empire



San Diego

Healthy Smiles Clinics

Garden Grove & CHOC





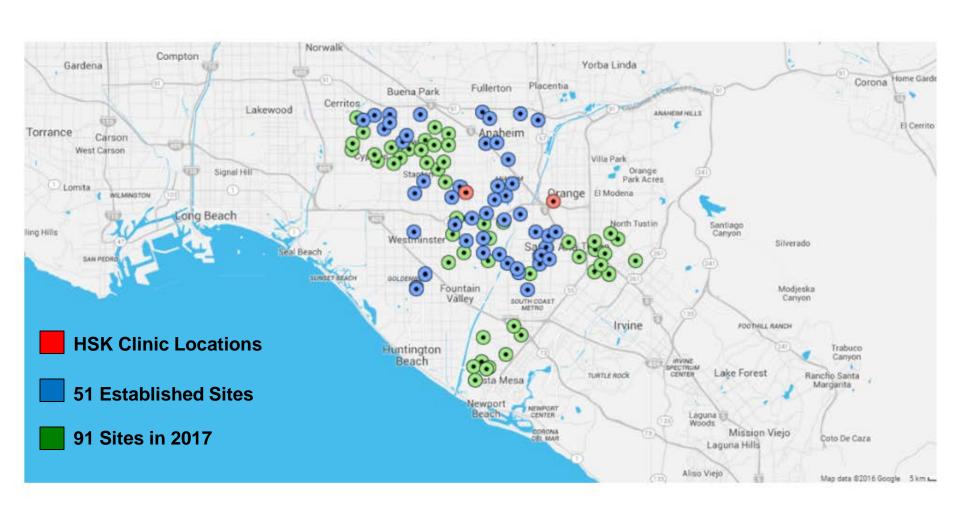
HSK Clinics & School Sites

2014 = **51** Established Sites



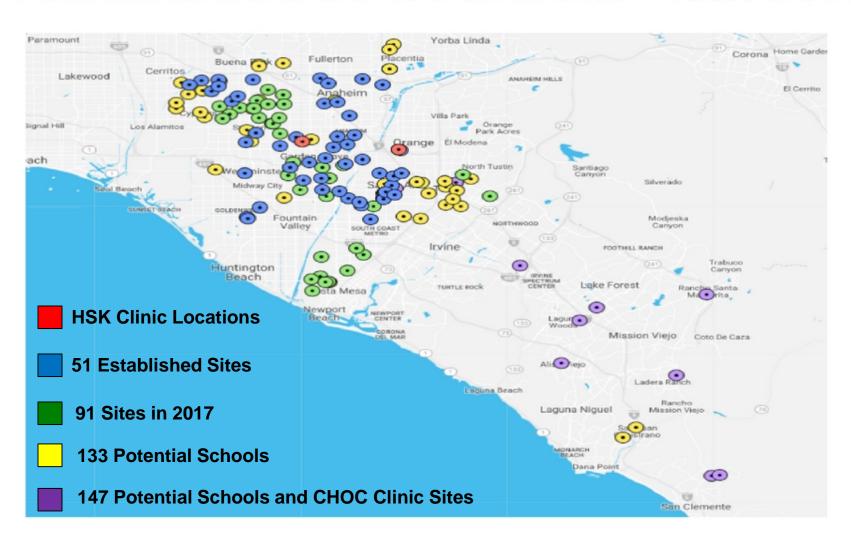
HSK Clinics & School Sites - 2015-2017

91 Sites= 78% Growth



2018 & Beyond

147 Potential School and CHOC Clinic Sites = 188% Growth!





FY 17/18

Children Seen By Program

Prevention

10,124

Clinic

6,997

Teledentistry

1,463

Outreach

9,363

TOTAL 27,947 Patient Count



FY 05/06 - FY 17/18

Milestones

Education 493,000 kids & parents

Fluoride, Screenings, Sealants

197,600 encounters

Clinic Visits 93,700 visits

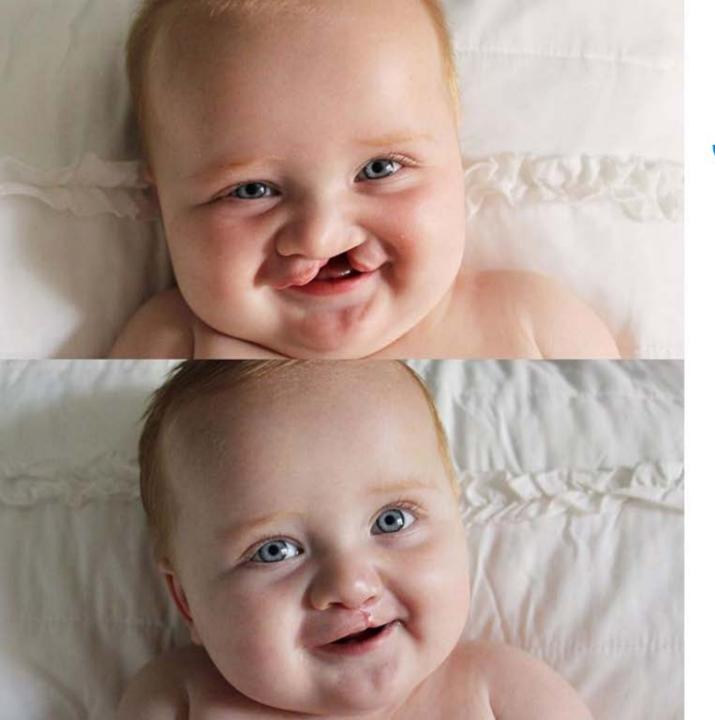
Teledentistry Visits 4,500 visits

788,800 encounters



Meet George





Meet Jason





Sedation Services

Past 3 Years

- 1,648 G.A treatments
- Served 7,250 children with special needs
- Wait time reduced from 6 months to 1 month

General Anesthesia costs

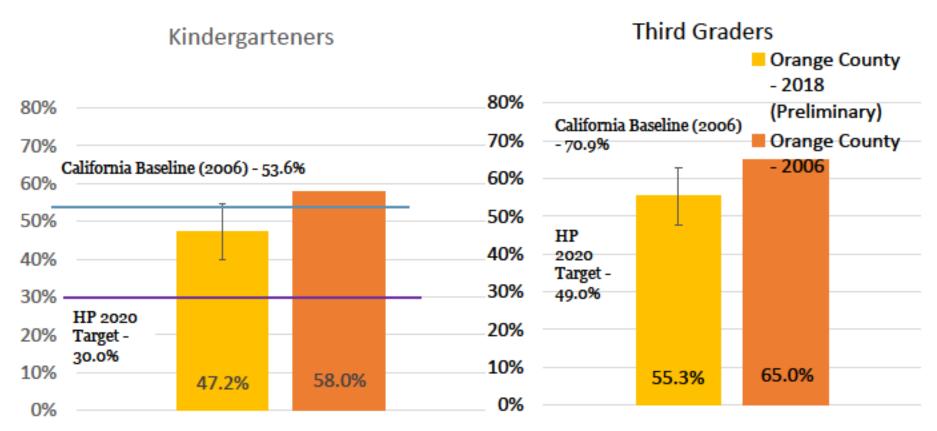
\$2,500 per child



Meet Nathaniel

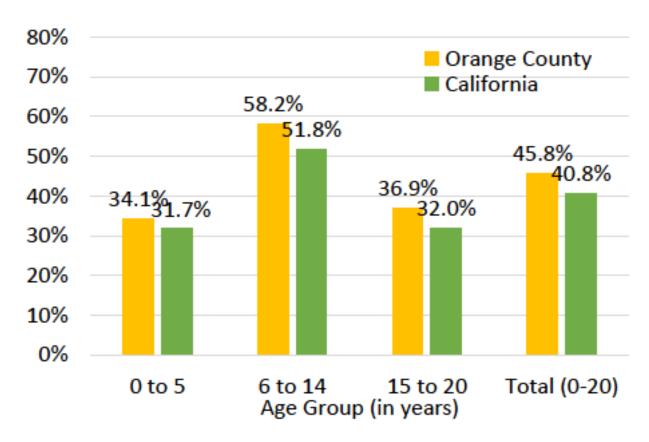


Nearly 1 in 2 kindergarteners enter the public school system having experienced tooth decay.



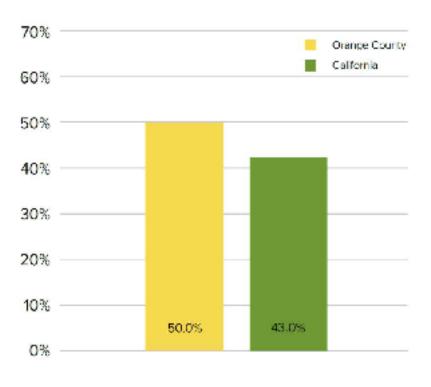
Orange County Basic Screening Survey, 2018-19. Orange County Health Care Agency and Center for Oral Health; California Smile Survey, 2006.

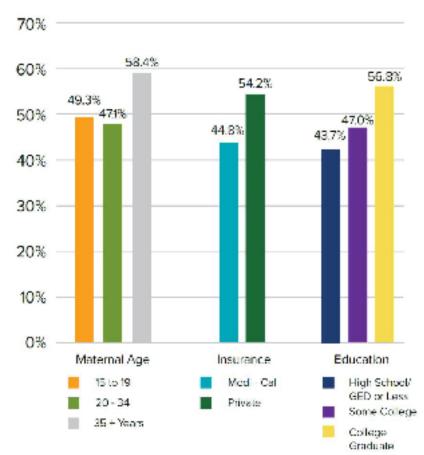
Less than half (45.8%) of the Medi-Cal eligible children utilized a preventive dental service during the past year



Medi-Cal Dental Program Claims Data, CHHS Open Data Portal, 2016. California Department of Health Care Services.

Only half the pregnancy women reported visiting a dentist during pregnancy.





Maternal Infant Health Assessment (MIHA), California Department of Public Health

Only a little over one in five Medi-Cal eligible adults utilize dental services annually.



Medi-Cal Dental Program Claims Data, CHHS Open Data Portal, 2016. California Department of Health Care Services.

Focus Areas for Collaboration

- 1.Access to and Utilization of Dental Services
- 2.Oral Health Education and Public Awareness
- 3.Integration of Dental and Medical Care
- 4. Dental Workforce
- 5. Data Evaluation
- 6. Coordination of Countywide Efforts



What is Teledentistry?

- A groundbreaking service eliminating traditional barriers to dental care
- A child is treated by a dental hygienist in the classroom, receiving a professional cleaning, x-rays, fluoride, sealants, and temporary fillings
- Off site, a dentist reviews the child's chart and creates a treatment plan
- The child misses less than an hour of class and parents do not have to miss work
- If necessary, care coordinators work with families to ensure treatment is completed, linking them to affordable clinics



Teledentistry Goals



Quality Care

down

No needles, sedation, or anesthesia – it's painless
No child is ever strapped or held



Access to Care

Eliminates transportation barriers that keep kids from getting the care they need



Solution to Absenteeism Rate



Smile Score

Centralia Elementary

95% Satisfaction

Danbrook Elementary

91% Satisfaction

Wilson Elementary

95% Satisfaction

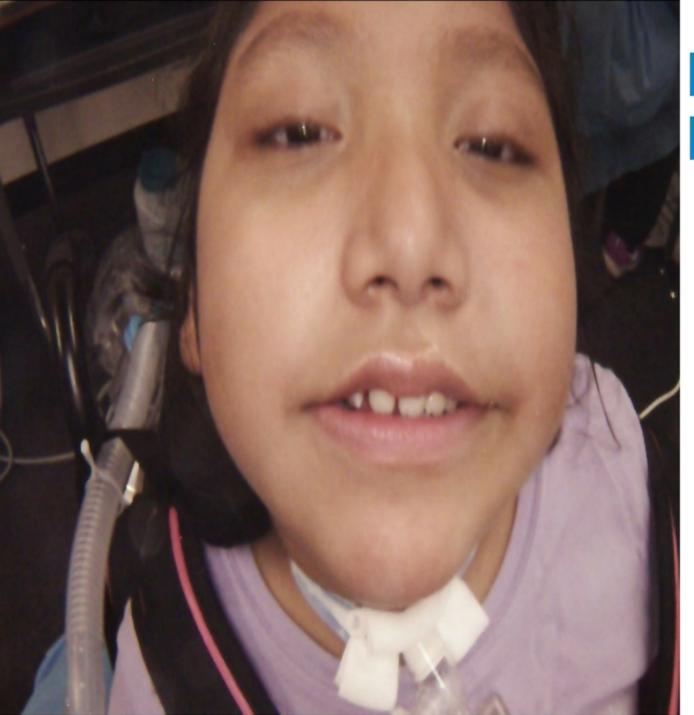


Quality Performance Tracker

ELEDENTISTRY								
Quality Indicators								
Cavity Rate - New Patients	Cavity Rate	60.3%	No go	al	68.2% 63.8%		No goal	
Cavity Rate - Recall Patients	Cavity Rate	55.8%	58.0%	58.0%	61.6%	63.9%	106.2%	110.29
Community-Based Care -Treatment Completed in								
Community Setting	% Patients	n/a	15.0%	15.0%	10.8%	15.2%	72.1%	101.6
Community-Based Care - Treatment Completed								
with ITRs	% Patients	n/a	n/a	n/a	5.4%	7.3%	No goal	
Improvement Initiatives								
Improvement Retention of ITR's - 3 mos.	% Intact	42.5%	70.0%	70.0%	33.3%	59.4%	47.6%	84.9
Severe Decay - Started Treatment within 3 mo.	% Started	90.0%	50.0%	50.0%	70.6%	78.3%	141.2%	156.5

Healthy Smiles Impact

Restorative Mobiles/Teledentistry: 50% of children receiving restorative services on the mobile are cavity free within two months.



Meet Kimberly



Teledentistry Milestones

January 2018 – December 2018	Total	Goal	%
Encounters	4141	3308	125%
Telecare Coordination	2684	1985	135%
Care Coordination Outbound Calls	3705	1222	303%
Parent Education	1568	500	314%
Student Education	6544	5000	131%
Oral Health Forum Participants	524	110	476%

Quality Metrics

Teledentistry

Classroom dentistry

- Cavity rate new patients
- Cavity rate recall patients
- Treatment completed within 6 months
- Percentage of patients served in a community setting

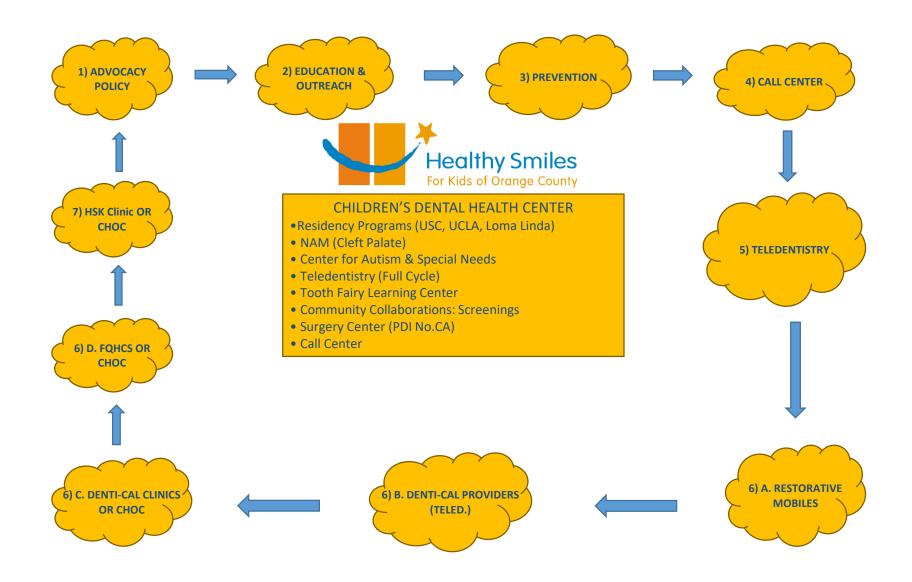


Organization Highlights

- Tripled revenue
- Reduced turnover rate by 50%
- Tripled employee headcount
- Admin costs are at 15% industry standard is 25%

One of the OC
Register's
Best Places
to Work!





IT'S ALL ABOUT THE KIDS!

